



## Front

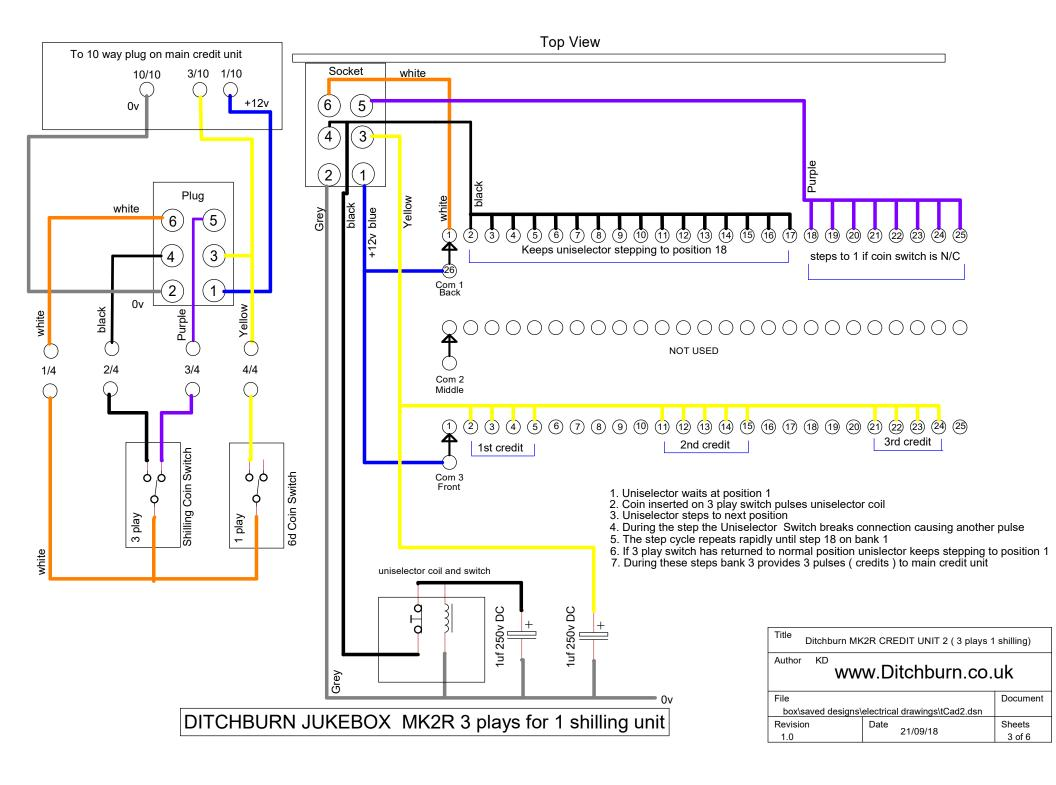


## Back




DITCHBURN JUKEBOX MK2R CREDIT UNIT

| Title   | DITCHBUR            | N JUKEI  | BOX MK2R CREDIT U | JNIT     |
|---|---------------------|----------|-------------------|----------|
| Author  | KD                  |          |                   |          |
|   |                     | T        | 1:tabb            | مارر     |
|   | www.Ditchburn.co.uk |          |                   |          |
|   |                     |          |                   |          |
| File  |                     |          |                   | Document |
| box\saved designs\electrical drawings\tCad2.dsn |                     |          |                   |          |
| Revision  | 1                   | Date     | 24-09-18          | Sheets   |
| 1.0   |                     | 24-03-10 |                   | 2 of 6   |

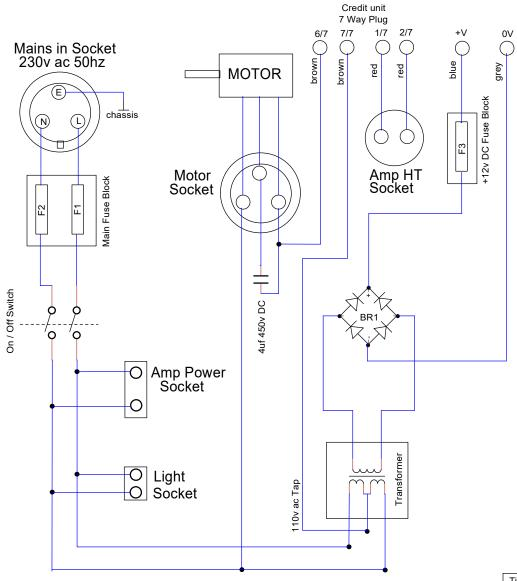






DITCHBURN JUKEBOX MK2R 3 plays for 1 shilling unit

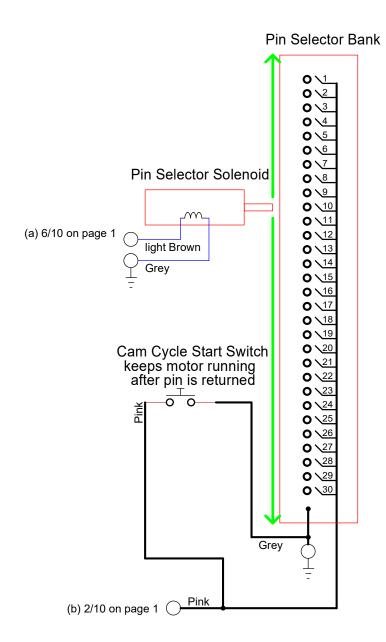
| Title DITCHBURN JU                              | JKEBOX MK2R 3 plays for 1 s | hilling unit |
|---|-----------------------------|--------------|
| Author KD W                                     | ww.Ditchburn.c              | o.uk         |
| File  |                             | Document     |
| box\saved designs\electrical drawings\tCad2.dsn |                             |              |
| Revision  | Date 24-09-18               | Sheets       |
| 1.0   | 24-09-10                    | 4 of 6       |

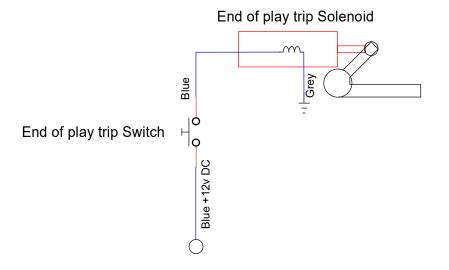


DITCHBURN JUKEBOX MK2R Main Control Box

| Author KD       | www.Ditchburn.co.uk               |
|-----------------|-----------------------------------|
| Title<br>DITCHB | URN JUKEBOX MK2R Main Control Box |

| File  |      |          | Document |
|---|------|----------|----------|
| box\saved designs\electrical drawings\tCad2.dsn |      |          |          |
| Revision  | Date | 24-09-18 | Sheets   |
| 1.0   |      | 24-03-10 | 5 of 6   |





Other Electrical connections on Mechanism Ditchburn Mk2R

| Other Electrical connections on Mechanism |                |          |  |
|---|----------------|----------|--|
| Author KD W                               | ww.Ditchburn.c | o.uk     |  |
| File                                      |                | Document |  |
| box\saved designs\                        |                |          |  |
| Revision                                  | Date 24-09-18  | Sheets   |  |
| 1.0                                       | 24-03-10       | 6 of 6   |  |

## Ditchburn MK2R Sequence of Operation

- 1, Customer Inserts 6d into Coin slot (for 3 credit info if shilling inserted see page 3)
- 2. On inserting a coin the Add Credit Solenoid will step credit wheel once adding a credit for 1 play or 3 times for 3 plays
- 3. No credit switch contacts will make if credits available, this puts +12dc onto 4/10
- 4. 4/10 feeds selection dial switch, if in correct position the contacts will be made and feeds select button and credit available lamp on front panel
- 5. Customer pushes select button, this feeds +12v to 7/10 (orange)
- 6. If R3 is not pulled in, orange feeds through R3 N/C contacts and charges Capacitor 1
- 7. When C1 is charged the remove credit coil pulls in removing a credit from the credit wheel
- 8. R1 also pulses and fires the pin push solenoid on the pin bank via 6/10
- 9. When the pin pushes out it puts 0v onto R2 via 2/10 R2 starts the Motor and switches the AMP HT on
- 10. When the motor starts the cam switch is made to keep R2 pulled in, when the record stack slides out, the pin is returned to its normal position
- 11, The record plays
- 12. Once the record is finished the tone arm trips the end of play switch
- 13. This activates the Trip Solenoid returning the record to the stack.
- 14. If any other pins have been pushed out the motor will carry on running, the search arm will detect the next pin and restart the playing cycle
- 15. This will continue untill all pins are returned to original position

| Title   | Ditchburn | MK2R Sequence of Oper | ation    |
|---|-----------|-----------------------|----------|
| Author  | WWV       | v.Ditchburn.co.u      | ık       |
| File  |           |                       | Document |
| box\saved designs\electrical drawings\tCad2.dsn |           |                       |          |
| Revision  |           | Date                  | Sheets   |
| 1.0   |           |                       | 7        |